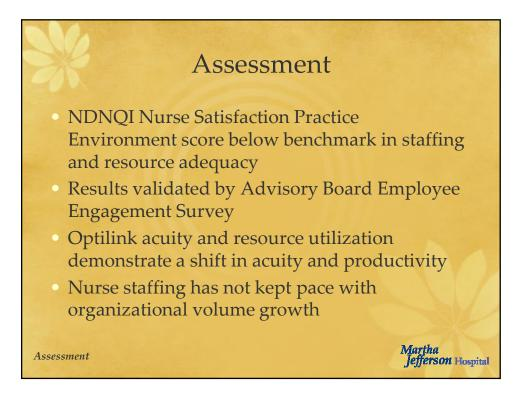


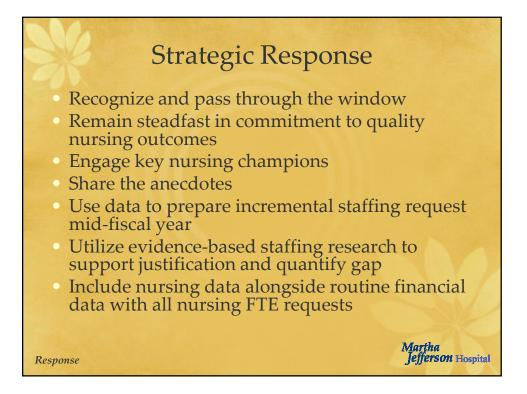


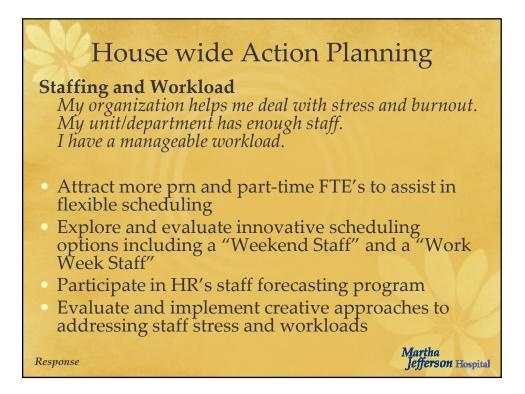


nit: South 6		Dat	e Rang	e: 08-01-2	009 to 08-:	31-2009	l	J nit Type: Te	emetry-M
Avg. V ADT Inde		Ne		Midnight V ent Pct (NF		2.19 81%	Av	g. Contact Vol.: Acuity Index:	
Worked	HPUOS:	9.11 H/L	JOS (M	idnight):	8.9	3	H/U09	i (Contact):	7.31
Budgete	d HPPD:	8.61	Prod	uctivity:	94.569	%	Acuity Adj. P	roductivity:	105.67%
Budgeted	 \$/UO5: \$ _2	05.24	Spen	t \$/UO5: \$	209.2	:6	\$/U0	5 Variance:	(\$4.03)
Total Budg	eted \$\$: \$ 14	3,056	Total S	pent \$\$: \$	\$ 141,25	1	Total \$	\$ Variance:	\$1,804
Total Budge	ted Hrs:	6002 Tot	al Wor	ked Hrs:	614	7	Total H	s Variance:	(145)
Projected RN	HPU05:	Work	ed RN	HPUOS:			RN HPUC	5 Variance:	
Acuity # Cl	assified	Low Mediu Intensity Intens							
		#	%	#	%	#	%	# %	
Day 12 HR 06:45	928	0	0%	719	77%	209	23%	0 0%	
Night 12 HR 18:45	774	0	0%	575	74%	199	26%	0 0%	
Acuity Totals	1,702	0	0%	1,294	76%	408	24%	0 0%	
Staffing Day 12 HR 06:45	Category	Required Hrs	Wo	rked Hrs	Varian	e Hrs	% Required	% Worked	% Variance
50, 12 HK 00:45	Licensed	2,232		2,650	(4)	.8)	66.67%	71.47 %	-4.80%
	Unlicensed	1,116		709	4(33.33%	19.12 %	14.21%
	Clerical	0		349	(34	19)	0.00%	9.41 %	-9.41%
light 12 HR 18:45									0.0501
	Licensed Unlicensed	2,004 372		1,968 355	3		84.34 % 15.66 %	80.69 % 14.56 %	3.65% 1.10%
	Clerical	0		116	(1)		0.00%	4.76 %	-4.76%

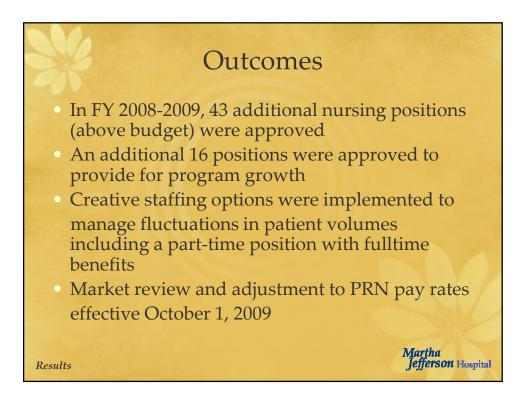
	First Quarter 2	2008	First Quarter 2009			
Unit	Productivity	Adj. Productivity	Productivity	Adj. Productivity		
Rucker 4	98%	107%	107%	115%		
South 4	107%	109%	112%	114%		
South 5	122%	131%	125%	140%		
South 6	98%	110%	110%	122%		



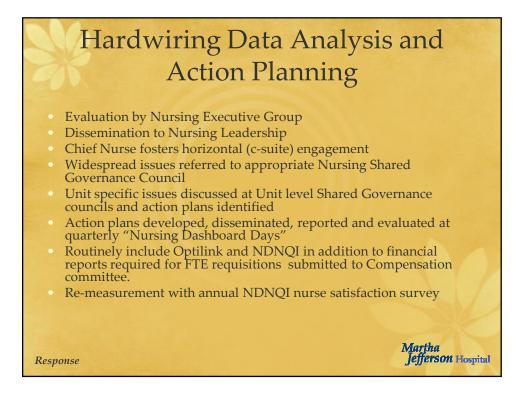


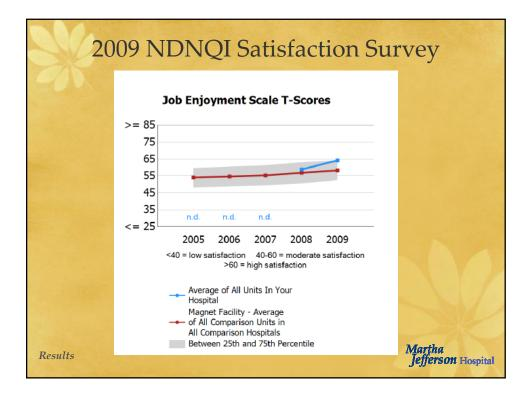


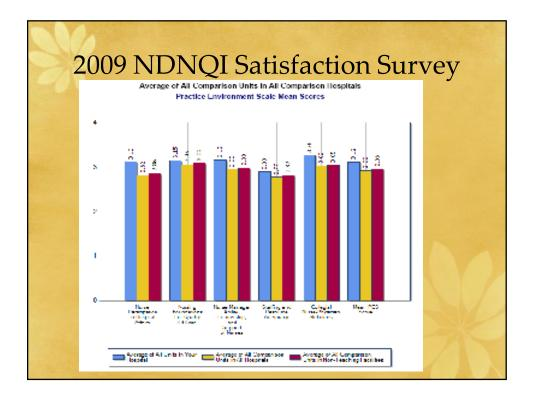


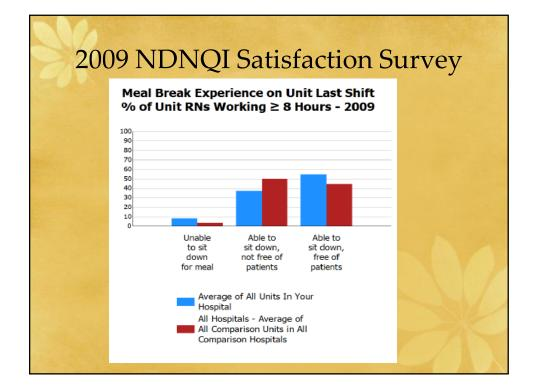


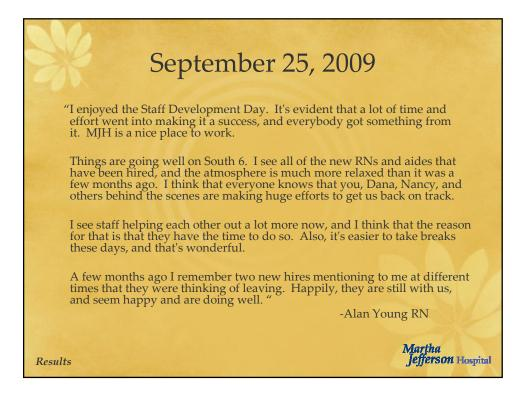


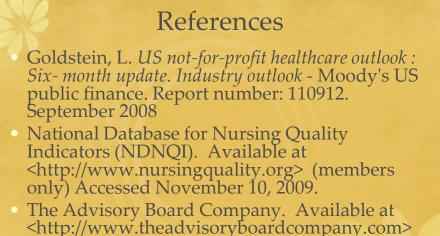












- <http://www.theadvisoryboardcompany.com> (survey is members only).
- AON, Inc. Available at http://www.aon.com (survey is members only).

Martha Jefferson Hospital

